

## **DRIVEWAYS**

**PRODUCT PRESENTATION** 



- **▶** Product Segmentation and Product Concept
- > Technical Features and Performance
- **≻**Line up





- **▶** Product Segmentation and Product Concept
- > Technical Features and Performance
- **≻Line up**

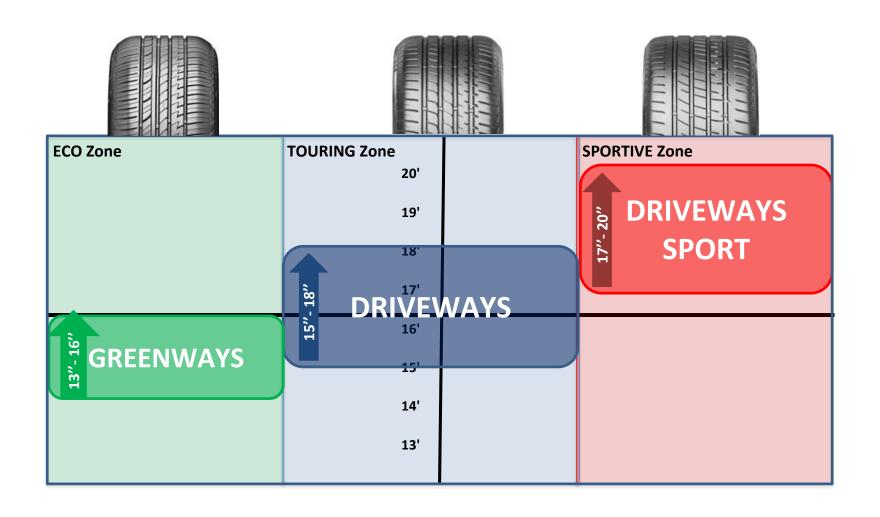


## Passenger Product Positioning Map LASSA



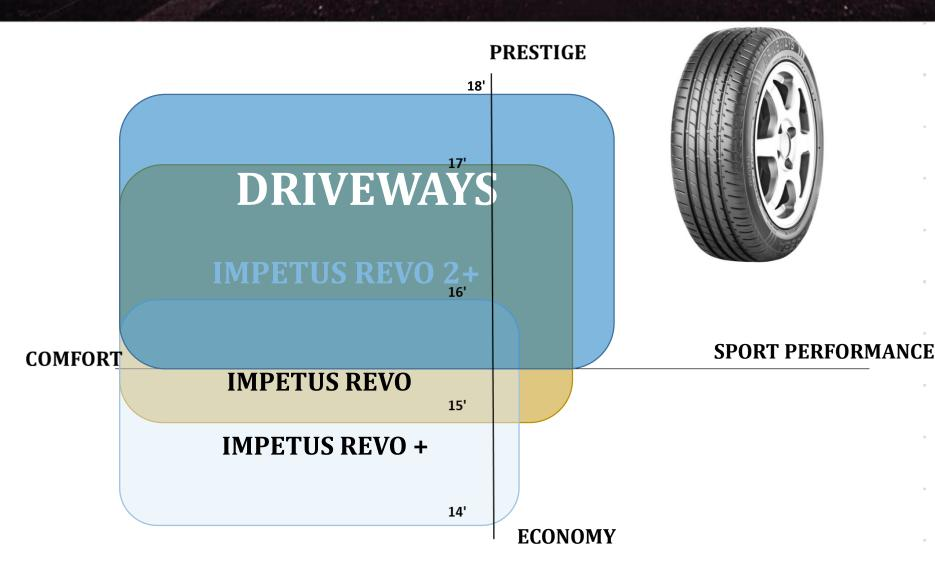








## DRIVEWAYS Positioning





## Target Vehicles



From middle class sedans to upper class comfort automobiles; Customers who expect for long wear life and durability without compromising safety...





















## Product Fitment by Car Models







From middle class sedans to upper class comfort automobiles

## **Product** Concept





## Performance and Comfort without compromising durability...

**Driveways** is a "**Comfort tyre**" developed for a considerably **wide vehicle pool** ranging **from middle class sedans** to **upper class comfort automobiles.** 



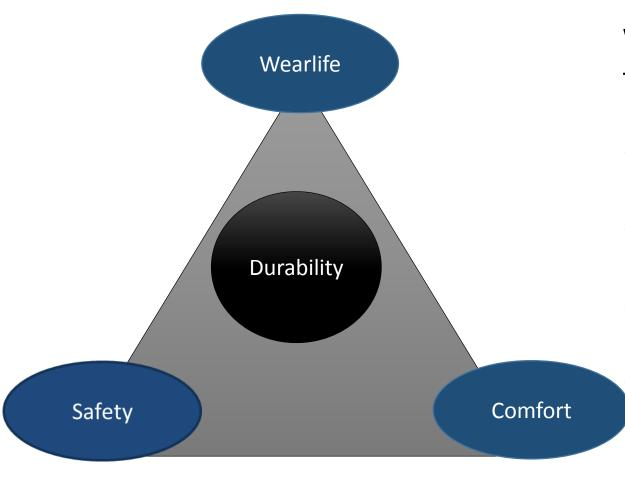


- **→** Product Segmentation and Product Concept
- > Technical Features and Performance
- **≻Line up**



## Technical Features





Without comprimising durability and fuel efficiency performance.

- ✓ Improved wet handling
- ✓ Longer wearlife
- ✓ Lower rolling resistance
- ✓ Comfort



## Technical Features

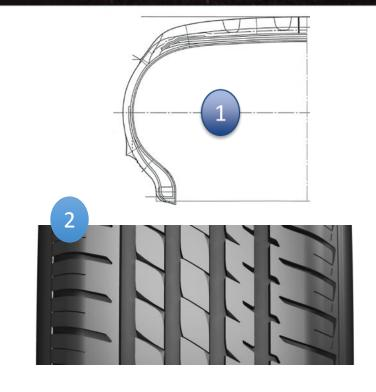


#### **Wear Life & Regular Wear Optimization**

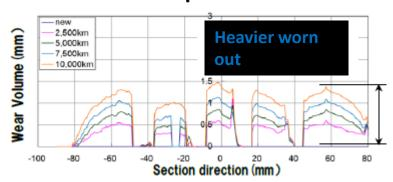
- 1
- Carcass Shape
- Pattern Design
- Top Compound

#### Results;

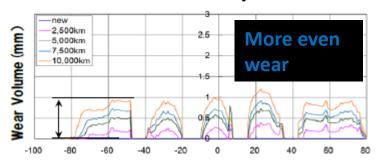
- ✓ Consistent surface contact
- ✓ Regular wear optimization
- ✓ Longer wearlife



#### **Impetus Revo 2+**



#### **Driveways**







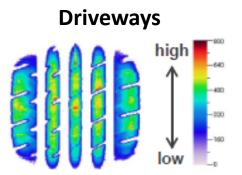
#### **Wet Handling**

- New Pattern Design
- Improved Top Compound

#### Results;

shorter wet braking distance with effective contact in wet surfaces

# Impetus Revo 2+







## Test Results vs. Competitors

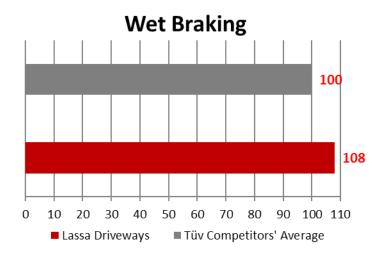






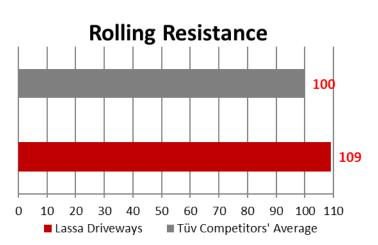
safety





According to competitors determined by TÜV;

√ %8 better wet braking distance



√ %9 lower rolling resistance

fuel efficiency




TÜV SÜD benchmark test results (Report No. 713095873-DS-TM, November 2016, size 205/55 R16 91V)

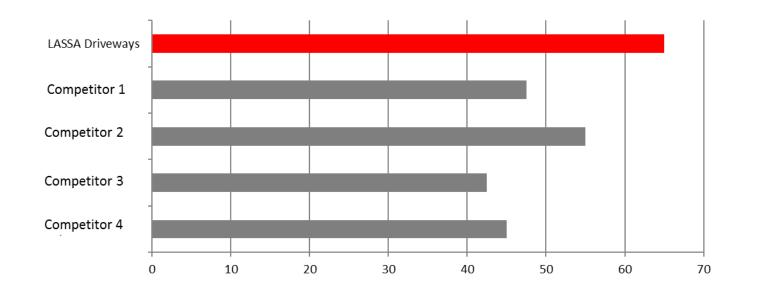
### Test Results-Robustness











**Lassa Driveways** is the most durable tire that losed air in highest speed within the competitors in Harsh Use Test.

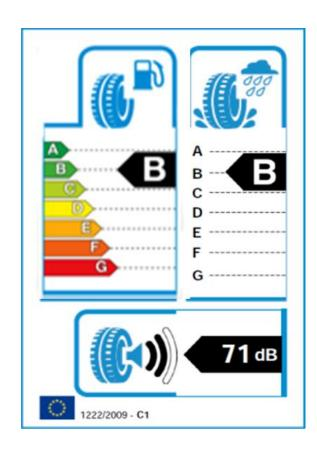
**Harsh Use Test condition:** Tires run over a defined rail and the speed is stepwise raised during the test

TÜV SÜD benchmark test results (Report No. 713095873-DS-TM, November 2016, size 205/55 R16 91V)

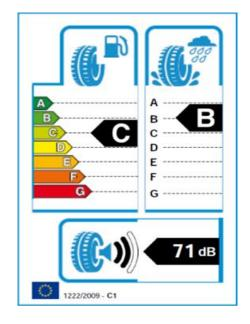


## Label Grades





Most of the products' sizes are in B & B label grades also a few amount of sizes are C label grades with RRC







- **→** Product Segmentation and Product Concept
- > Technical Features and Performance
- **≻**Line up



| Rim | Series | Size                       |
|-----|--------|----------------------------|
| 15  | 55     | 185/55R15 82V DRIVEWAYS    |
|     |        | 195/55R15 85V DRIVEWAYS    |
|     | 60     | 195/60R15 88V DRIVEWAYS    |
|     |        | 195/65R15 91V DRIVEWAYS    |
|     | 65     | 205/60R15 91V DRIVEWAYS    |
|     |        | 205/65R15 94V DRIVEWAYS    |
| 16  | 45     | 195/45R16 84V XL DRIVEWAYS |
|     | 50     | 205/50R16 87W DRIVEWAYS    |
|     | 55     | 205/55R16 91V DRIVEWAYS    |
|     |        | 205/55R16 94W XL DRIVEWAYS |
|     |        | 205/60R16 92V DRIVEWAYS    |
|     |        | 215/55R16 93V DRIVEWAYS    |
|     |        | 215/55R16 97W XL DRIVEWAYS |
|     |        | 215/60R16 99V XL DRIVEWAYS |
|     | 60     | 225/55R16 95W DRIVEWAYS    |
|     |        | 225/55R16 99W XL DRIVEWAYS |

| Rim | Series | Size                        |
|-----|--------|-----------------------------|
| 17  |        | 205/50R17 93W XL DRIVEWAYS  |
|     | 45     | 205/55R17 95W XL DRIVEWAYS  |
|     | 45     | 215/45R17 91W XL DRIVEWAYS  |
|     |        | 215/50R17 95W XL DRIVEWAYS  |
|     |        | 215/55R17 94W DRIVEWAYS     |
|     | 50     | 225/45R17 91W DRIVEWAYS     |
|     | 50     | 225/50R17 98W XL DRIVEWAYS  |
|     |        | 225/50R17 98Y XL DRIVEWAYS  |
|     | 55     | 225/55R17 101W XL DRIVEWAYS |
|     |        | 225/55R17 101Y XL DRIVEWAYS |
|     |        | 235/45R17 97W XL DRIVEWAYS  |
|     |        | 235/55R17 103W XL DRIVEWAYS |
|     |        | 245/45R17 95W DRIVEWAYS     |
| 18  |        | 235/45R18 98W XL DRIVEWAYS  |
|     | 45     | 245/45R18 100W XL DRIVEWAYS |
|     |        | 245/45R18 100Y XL DRIVEWAYS |

Wider 17+ inches line up with Y speed symbol products. Inreased UHP coverage with new sizes.





